2038 CENTRAL AVE

ALBANY, NY 12205

RETAIL / OFFICE / WAREHOUSE



+/-3,770 SF SINGLE-TENANT RETAIL / OFFICE / WAREHOUSE BUILDING

LOCATED ON HIGHLY TRAVELLED CENTRAL AVENUE - NYS RT-5 22,891 AADT

FORMER AUTO DEALERSHIP

ORIGINALLY CONSTRUCTED IN 2004

AMPLE ON-SITE PARKING FOR +/-70 SPACES ON +/-1.89 ACRES

RETAIL / OFFICE SHOWROOM WITH SEVERAL PRIVATE OFFICES

ADA COMPLIANT RESTROOMS AND BREAKROOM

WAREHOUSE SPACE WITH THREE (3) DRIVE IN OVERHEAD DOORS

EXCELLENT VISIBILITY & EXPOSURE

PROMINENT SIGNAGE AVAILABLE AT THE STREET

COMMERCIAL OFFICE RESIDENTIAL (COR) ZONING

AVAILABLE FOR LEASE

\$21.00 PSF

MODIFIED GROSS PLUS UTILITIES TENANT RESPONSIBLE FOR SNOW & LANDSCAPING

RUDY R. LYNCH, CCIM

NYS Licensed Associate Real Estate Broker (518) 337-3705 mobile Rudy@CarrowRealEstate.com



INFORMATION PLEASE CONTACT

FOR MORE

Adding Value Through Professional Real Estate Services

2038 CENTRAL AVE

ALBANY, NY 12205

EXTERIOR PHOTOS



















2038 CENTRAL AVE

ALBANY, NY 12205

INTERIOR PHOTOS



















2038 CENTRAL AVE

ALBANY, NY 12205

AERIAL VIEW



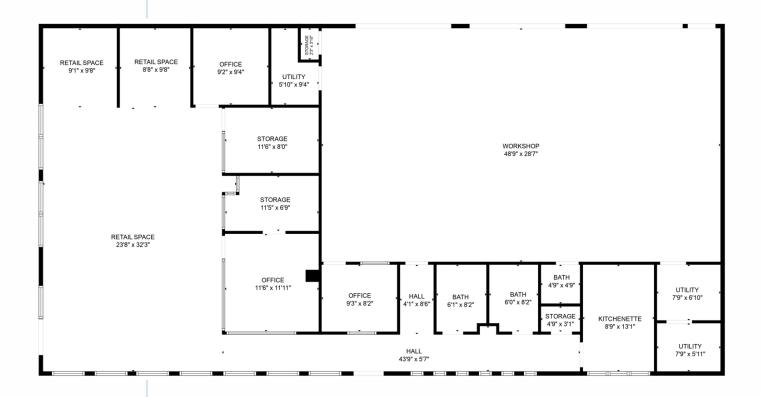




2038 CENTRAL AVE

ALBANY, NY 12205

FLOOR PLAN



FOR MORE INFORMATION PLEASE CONTACT

RUDY R. LYNCH, CCIM

NYS Licensed Associate Real Estate Broker
(518) 337-3705 mobile

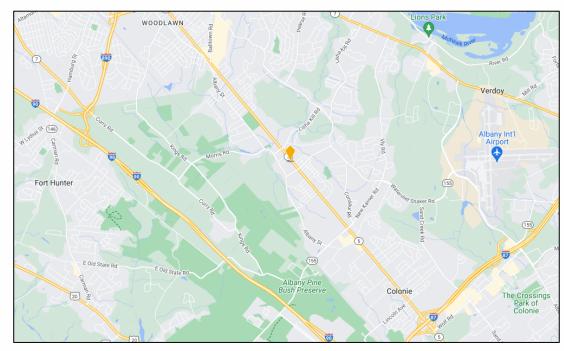
Rudy@CarrowRealEstate.com

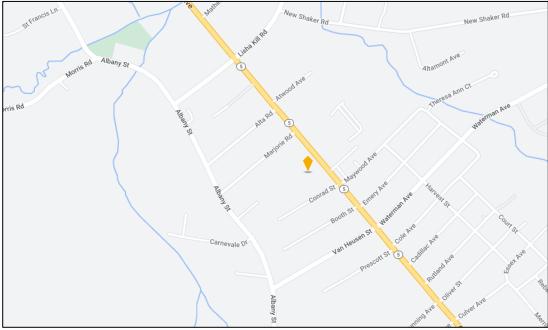


2038 CENTRAL AVE

ALBANY, NY 12205

LOCATION





FOR MORE INFORMATION PLEASE CONTACT

RUDY R. LYNCH, CCIM

NYS Licensed Associate Real Estate Broker (518) 337-3705 mobile Rudy@CarrowRealEstate.com



2038 CENTRAL AVE

ALBANY, NY 12205

DEMOGRAPHICS

Population			
	2 mile	5 mile	10 mile
2020 Population	16,072	129,992	507,777
2024 Population	16,469	132,737	507,987
Income			
	2 mile	5 mile	10 mile
Avg Household Income	\$111,163	\$105,556	\$94,702
Median Household Income	\$91,241	\$86,262	\$74,034
Housing			
	2 mile	5 mile	10 mile
Median Home Value	\$272,851	\$247,147	\$242,290
Median Year Built	1972	1967	1961
Households			
	2 mile	5 mile	10 mile
2020 Households	6,459	51,172	213,554
2024 Households	6,594	51,761	212,403
2029 Household Projection	6,623	52,769	214,714
Annual Growth 2020-2024	1.4%	0.7%	0.2%
Annual Growth 2024-2029	0.1%	0.4%	0.2%
Owner Occupied Households	5,582	36,247	116,619
Renter Occupied Households	1,041	16,522	98,095
Avg Household Size	2.4	2.3	2.2
Avg Household Vehicles	2	2	2
Total Specified Consumer Spending (\$)	\$232.1M	\$1.7B	\$6.4B

FOR MORE INFORMATION PLEASE CONTACT **RUDY R. LYNCH, CCIM**

NYS Licensed Associate Real Estate Broker (518) 337-3705 mobile Rudy@CarrowRealEstate.com

